


Student Activity Construction 3a

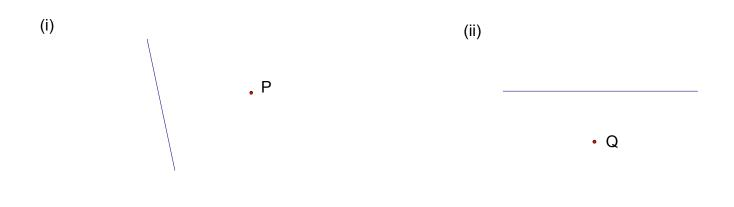
Use in connection with the interactive file "construction 3a" on the Student's CD.

Construction 3a: To construct a Line perpendicular to a given line I, passing through a

given point not on I. (Set Square)

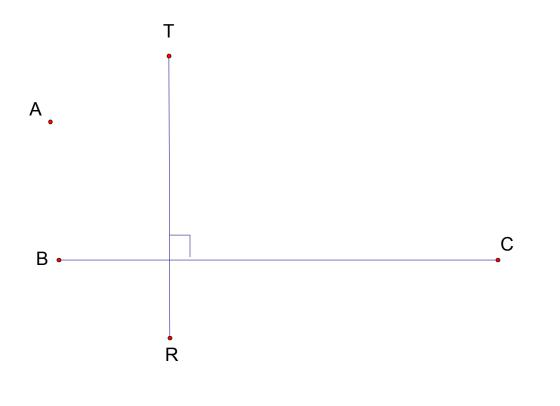


1. Construct a line through P and a line through Q perpendicular to the lines given. Verify answers.





2. Construct a line through A perpendicular to [BC] and construct a line through A perpendicular to [RT]



What do you call the resulting four sided figure?

Measure the lengths of the sides of the four sided. What can you conclude?______